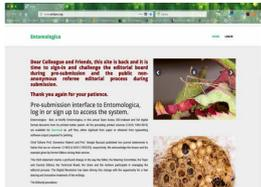


1: goto www.entbari.org



2: click LOGIN and Go to ORCID identity validation form.



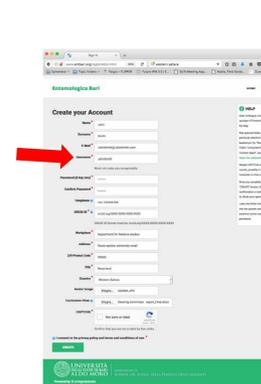
3: click "Create or Connect your ORCID ID" to...



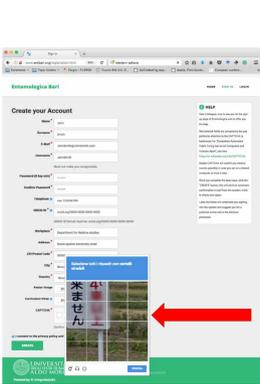
4: Create your ORCID ID or enter Entomologica by your ORCID credentials



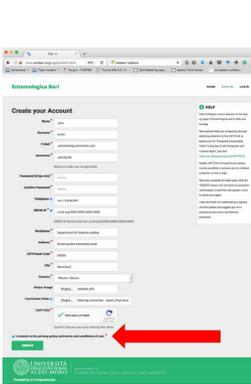
5a: complete the data input: MIND the username MUST NOT refer to your real name...



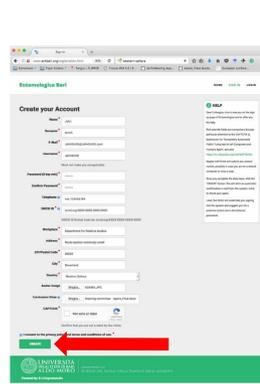
5b: fulfill the CAPTCHA control...



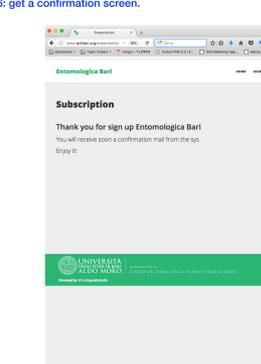
5c: consent PRIVACY POLICY AND TERMS AND CONDITION OF USE...



5d: click CREATE button.



6: get a confirmation screen.



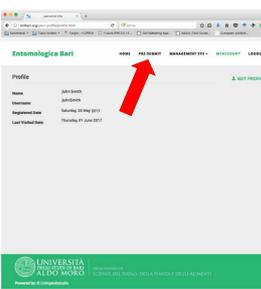
7: check the SIGN IN acknowledgement e-mail from sys@entbari in your spam folder, also.



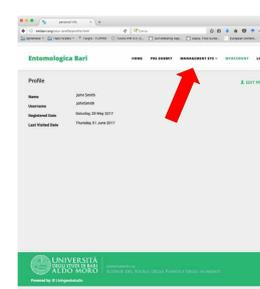
7: wait for SIGN IN approval and GROUP ASSIGNMENT e-mail from sys@entbari. Check your spam folder, also.



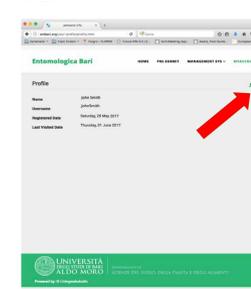
8a: access your personal page, to PRE-SUBMIT your draft...



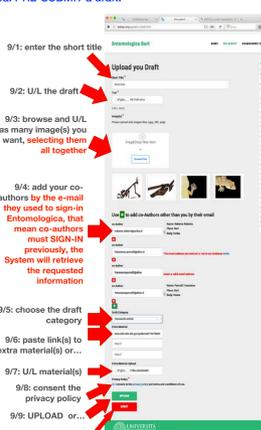
8b: access your personal page, to MANAGE your contribution...



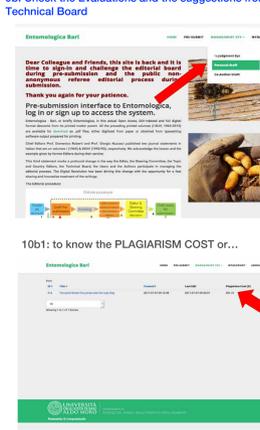
8c: access your personal page, to EDIT your PROFILE...



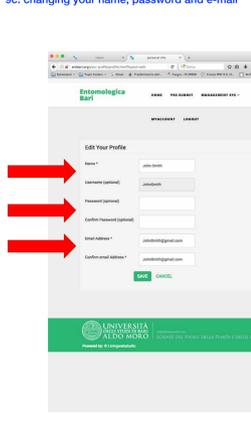
9a: PRE-SUBMIT a draft:



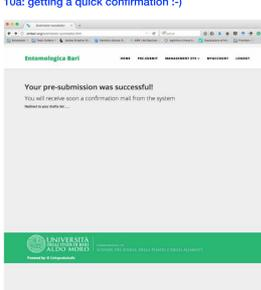
9b: Check the Evaluations and the suggestions from the Technical Board



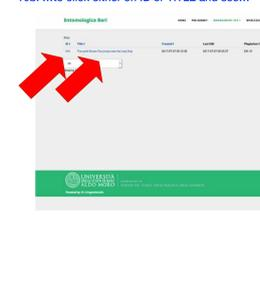
9c: changing your name, password and e-mail



10a: getting a quick confirmation :-)



10b: ...to click either on ID or TITLE and see...



11b: ...the Evaluations and the suggestions you got from the Technical Board

